

Chalice Vessel bathroom sink K-31701

Features

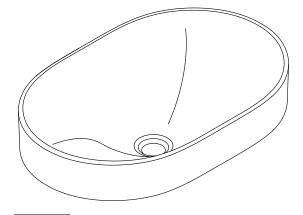
- Elongated oval basin.
- With overflow.
- No faucet holes; requires wall- or high deck-mount faucet.
- Color matches seamlessly with other KOHLER® products.
- Color-matched drain cover sold separately.

Material

Vitreous china.

Installation

Vessel.



ADA

Codes/Standards
ASME A112.19.2/CSA B45.1
ADA
ICC/ANSI A117.1

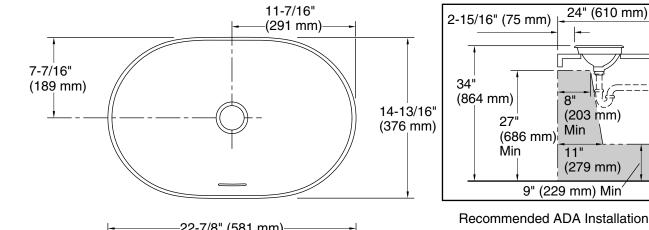
KOHLER® One-Year Limited Warranty

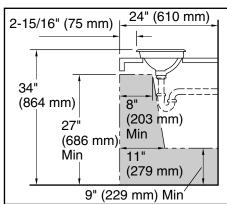
See website for detailed warranty information.

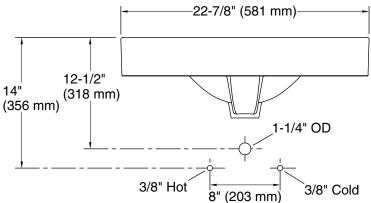


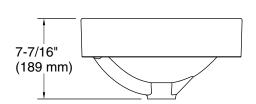


Chalice Vessel bathroom sink K-31701









Technical Information

All product dimensions are nominal.

Installation: Vessel

Drain hole: 1-3/4" (45 mm)

Template: Above-counter, 1507716-7, required,

not included

Notes

Install this product according to the installation instructions.

ADA compliant when installed to the specific requirements of these regulations.

